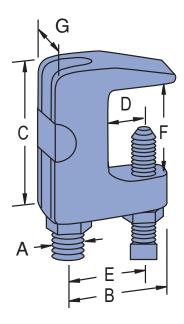
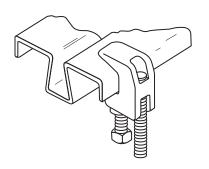
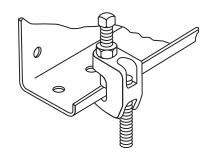


P2898 Universal Beam Clamp



- Maximum temperature of 450° F (232° C)
- · At least one full thread must be exposed





	A In	B In (mm)	C In (mm)	D In (mm)	E In (mm)	F In (mm)	G In (mm)	Max Load Lbs (kN)	Wt/100 pcs Lbs (kg)
P2898-37	3/8	1	11/2	1/2	1	3/4	7/8	400	33
		25	38	13	25	19	22	1.78	15.0
P2898-50	1/2	1	11/2	1/2	1	3/4	7/8	500	33
		25	38	13	25	19	22	2.22	15.0
P2898-62	5/8	11/2	11/2	1/2	1	3/4	1	600	22
		38	38	13	25	19	25	2.67	10.0
P2898-75	3/4	11//8	13/4	5/8	1%	1	11/4	800	88
		48	45	16	35	25	32	3.56	40.0
P2898-87	7/8	2	13/4	5/8	11/2	1	11/4	1,200	79
		51	45	16	38	25	32	5.34	35.9

Note: When used for mechanical supports, load capacities of brackets and fittings should be in compliance with the American Standard Code for Pressure Piping.

Clamps are designed to be used with W, M, S & HP Shape beams, Standard C & Misc. MC Channels, Angles & Structural Tees. Clamps must be used in pairs where indicated. For beam clamps with HG finish, standard hardware is EG finish. For optional stainless steel hardware, please contact the factory for availability.

MATERIAL

Fittings, unless noted, are made from hot-rolled, pickled and oiled steel plates, strip or coil, and conform to ASTM specifications A575, A576, A635, or A36. The fitting steel also meets the physical requirements of ASTM A1011 SS GR 33. The pickling of the steel produces a smooth surface free from scale.

Many fittings are also available in stainless steel, aluminum and fiberglass. Consult factory for ordering information.

FINISHES

Fittings are available in:

Perma-Green III (GR),

Electro-galvanized (EG), conforming to ASTM B633 Type III SC1;

Hot-dipped galvanized (HG), conforming to ASTM A123 or A153 and

Plain (PL).

Approval Stamp:			